
Learn To Play Your First Song Today

A Beginner's Guide to Music

Have you always wanted to learn to play a musical instrument? Maybe you've tried in the past, but you gave up because it was too hard. Or maybe you're just not sure where to start.



Guitar for Beginners: Learn to Play Your First Song

Today by Guitar Nation

★ ★ ★ ★ 4.6 out of 5 Language : English File size : 18265 KB Text-to-Speech : Enabled Enhanced typesetting: Enabled Word Wise : Enabled Print length : 183 pages Lending : Enabled Screen Reader : Supported



If so, then this guide is for you. We're going to walk you through everything you need to know to get started playing your first song today.

What You'll Need

- A musical instrument
- A tuner
- A music stand
- A metronome

Some sheet music

Musical Instrument

The first thing you'll need is a musical instrument. If you're not sure what instrument you want to play, then you can start with the piano. The piano is a great instrument for beginners because it's easy to learn the basics and there are a lot of resources available to help you get started.

Tuner

A tuner is a device that helps you tune your instrument. This is important because if your instrument is out of tune, then it will sound bad and it will be difficult to play.

Music Stand

A music stand is a stand that holds your sheet music. This is important because it will keep your sheet music in place so that you can easily read it while you're playing.

Metronome

A metronome is a device that helps you keep a steady beat. This is important because it will help you play in time with the other musicians.

Sheet Music

Sheet music is the written music for a song. This is important because it will show you the notes that you need to play and the rhythm that you need to follow.

Getting Started

Once you have all of your supplies, you're ready to get started. The first thing you need to do is tune your instrument. To do this, you'll need to use a tuner. Once your instrument is in tune, you can start practicing playing your first song.

To start playing, you'll need to learn the notes on the staff. The staff is the five lines and four spaces that make up the sheet music. Each line and space represents a different note.

Once you know the notes on the staff, you can start learning the rhythm of the song. The rhythm is the pattern of beats that make up the song. To learn the rhythm, you can use a metronome.

Once you know the notes and the rhythm, you can start putting them together to play the song. To do this, you'll need to use your fingers to play the notes on the instrument. You'll also need to use your other hand to keep a steady beat on the metronome.


Playing your first song can be a challenging but rewarding experience. With a little practice, you'll be able to play your favorite songs and impress your friends and family.

Tips for Beginners

- Start with a simple song.
- Practice regularly.
- Be patient.
- Don't be afraid to make mistakes.
- Have fun!

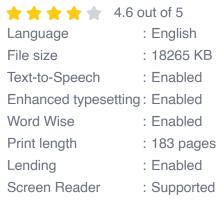
Learning to play a musical instrument is a great way to improve your musical skills and have fun. With a little effort, you can learn to play your first song today.

So what are you waiting for? Get started today!



Guitar for Beginners: Learn to Play Your First Song

Today by Guitar Nation







Unlocking the Secrets of the Mind: Brain Mapping Indications and Techniques

The human brain, a intricate and mesmerizing organ, holds the key to our thoughts, emotions, and actions. Understanding its complexities has...



Novel of Misconception, Truth, and Love: A Journey of Transformation

Unraveling the Lies We Tell Ourselves Like a winding labyrinth, misconceptions ensnare us, distorting our perception of reality. This captivating novel...