
# How to Play the Electric Bass: The Ultimate Guide for Beginners

The electric bass is a versatile and powerful instrument that can add a lot of depth and groove to your music. It's a great choice for beginners who are looking to learn a new instrument, and it's also a great way to add some low end to your band or project.



#### **How to Play The Electric Bass (includes Electric Bass**

Lines 1 & 2) by Carol Kaye

★★★★★ 4.4 out of 5
Language : English
File size : 12244 KB
Text-to-Speech : Enabled
Enhanced typesetting: Enabled
Word Wise : Enabled
Print length : 102 pages
Screen Reader : Supported



In this guide, we'll cover everything you need to know about playing the electric bass, from choosing the right bass to learning the basics of playing. So whether you're a complete beginner or you've been playing for a while, this guide has something for you.

#### **Choosing the Right Bass**

The first step to learning how to play the electric bass is choosing the right bass. There are a lot of different factors to consider when choosing a bass, such as the body style, the neck, the pickups, and the electronics. It's

important to find a bass that feels comfortable to play and that sounds good to you.

Here are a few things to keep in mind when choosing a bass:

- Body style: There are two main body styles for electric basses: solid body and semi-hollow body. Solid body basses are more common, and they're known for their clear and punchy sound. Semi-hollow body basses have a more mellow sound, and they're often used in jazz and blues music.
- Neck: The neck of the bass is another important factor to consider. The neck should be comfortable to play, and it should have the right scale length for your hands. The scale length is the distance from the nut to the bridge, and it affects the tension of the strings. A shorter scale length is easier to play for beginners, but a longer scale length will give you a better sound.
- Pickups: The pickups are responsible for converting the vibrations of the strings into an electrical signal. There are two main types of pickups: single-coil and humbucker. Single-coil pickups have a brighter sound, while humbucker pickups have a thicker, warmer sound.
- **Electronics:** The electronics of the bass control the tone and volume of the instrument. The most common type of electronics is a passive preamp, which simply boosts the signal from the pickups. Active preamps have more features, such as EQ and compression, and they can give you a wider range of tones.

#### **Learning the Basics of Playing**

Once you've chosen a bass, it's time to start learning how to play it. The best way to learn is to find a good teacher or take a class. A good teacher can help you develop the proper technique and can teach you the basics of playing.

If you're not able to find a teacher, there are a lot of resources available online that can help you learn how to play the bass. There are many websites and YouTube channels that offer free lessons and tutorials.

Here are a few tips for beginners:

- Start slow: Don't try to learn too much too quickly. Start by learning the basics of playing, such as how to hold the bass, how to pluck the strings, and how to play simple bass lines.
- Practice regularly: The key to learning how to play the bass is to practice regularly. Try to practice for at least 30 minutes each day.
- Be patient: Learning how to play the bass takes time and practice.
   Don't get discouraged if you don't see results immediately. Just keep practicing and you'll eventually get there.

#### **Electric Bass Lines**

Once you've learned the basics of playing, you can start learning some electric bass lines. Bass lines are the foundation of any good song, and they can add a lot of groove and depth to your music.

There are many different types of bass lines, from simple walking bass lines to complex slap bass lines. The type of bass line you choose will depend on the style of music you're playing.

Here are a few tips for playing bass lines:


- Keep it simple: When you're first starting out, it's best to keep your bass lines simple. Focus on playing the root notes of the chords and adding in some simple embellishments.
- Listen to the drums: The bass line should complement the drums. Listen to the drums and try to play a bass line that fits in with the groove.
- Experiment: Don't be afraid to experiment with different bass lines.
  Try playing different notes, rhythms, and patterns. The more you experiment, the better you'll become at playing bass lines.

Learning how to play the electric bass is a rewarding experience. With a little practice and dedication, you can learn to play the bass and add some great music to your life.

So what are you waiting for? Pick up a bass and start learning today!

### SEO Title: \*\*How to Play the Electric Bass: The Ultimate Guide for Beginners\*\*

###: \*\*Electric bass guitar with black body and white pickguard, isolated on a white background\*\*




**How to Play The Electric Bass (includes Electric Bass** 

Lines 1 & 2) by Carol Kaye

★★★★★ 4.4 out of 5
Language : English
File size : 12244 KB
Text-to-Speech : Enabled
Enhanced typesetting : Enabled

Word Wise : Enabled
Print length : 102 pages
Screen Reader : Supported





## **Unlocking the Secrets of the Mind: Brain Mapping Indications and Techniques**

The human brain, a intricate and mesmerizing organ, holds the key to our thoughts, emotions, and actions. Understanding its complexities has...



### Novel of Misconception, Truth, and Love: A Journey of Transformation

Unraveling the Lies We Tell Ourselves Like a winding labyrinth, misconceptions ensnare us, distorting our perception of reality. This captivating novel...